National Assessment and Accreditation Council (NAAC) Student Satisfaction Survey Key Indicator - 2.7.1

Under Criterion II of Teaching – Learning and Evaluation

Guidelines for Students

NAAC (National Assessment and accreditation council) is conducting a Student Satisfaction Survey regarding Teaching – Learning and Evaluation, which will help to upgrade the quality in higher education. A student will have to respond to all the questions given in the following format with her/his sincere effort and thought. Her/his identity will not be revealed.

A) Please co	nfirm this is tl	ne first and only	time yo	u answer this	survey.
a)	Yes	b) No			
B) Age:	Age: C) College Name:				
D) Gender: a) Female		b) Male	c) Transgender		
E) What deg	ree program a	re you pursuing	now?		
a) Bachelor's		b) Master's		c) M.Phil.	
d) Doctorate		e) Other ()		
F) What subj	ect area are y	ou currently purs	suing?		
a) Arts		b) Commerce		c) Science	
d) Professional		e) Other: (`)	

Instructions to fill the questionnaire

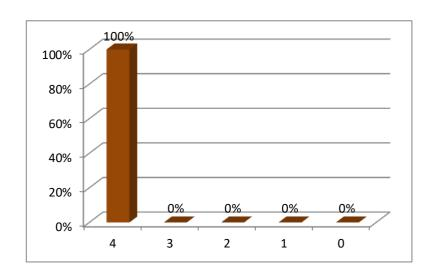
- All questions should be compulsorily attempted.
- Each question has five responses, choose the most appropriate one.
- The response to the qualitative question no. 21 is student's opportunity to give suggestions or improvements; she/he can also mention weaknesses of the institute here. (Kindly restrict your response to teaching learning process only)

Criterion II – Teaching–Learning and Evaluation Student Satisfaction

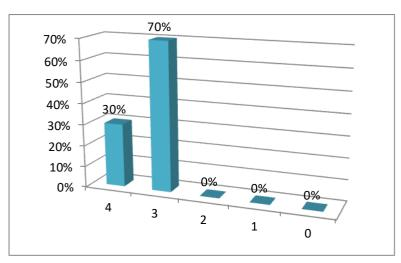
Survey on Teaching Learning Process

Following are questions for online student satisfaction survey regarding teaching learning process.

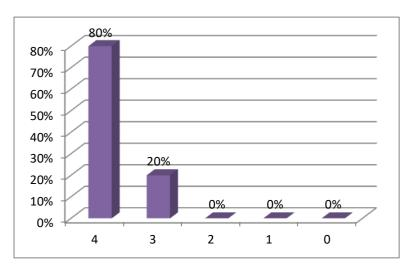
- 1. How much of the syllabus was covered in the class?
 - 4 85 to 100%
 - 3 70 to 84%
 - 2 55 to 69%
 - 1-30 to 54%
 - 0 -Below 30%



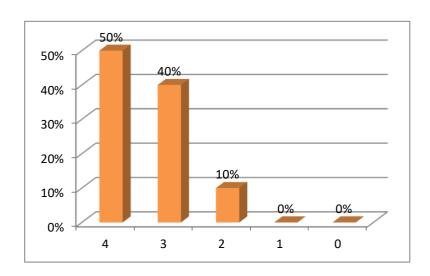
- 2. How well did the teachers prepare for the classes?
 - 4 Thoroughly
 - 3 Satisfactorily
 - 2-Poorly
 - 1 Indifferently
 - 0 -Won't teach at all



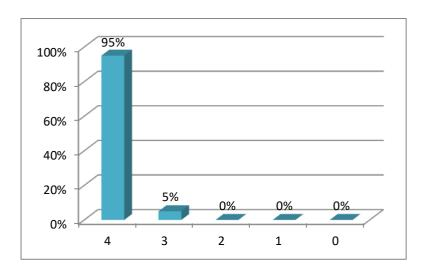
- 3. How well were the teachers able to communicate?
 - 4 Always effective
 - 3 Sometimes effective
 - 2 Just satisfactorily
 - 1– Generally ineffective
 - 0- Very poor communication



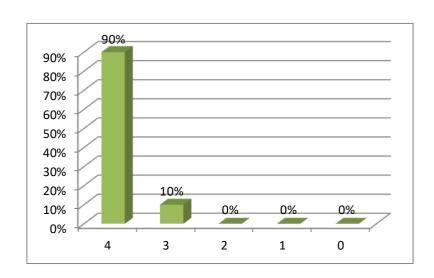
- 4. The teacher's approach to teaching can best be described as
 - 4– Excellent
 - 3 Very good
 - 2 Good
 - 1 Fair
 - 0-Poor



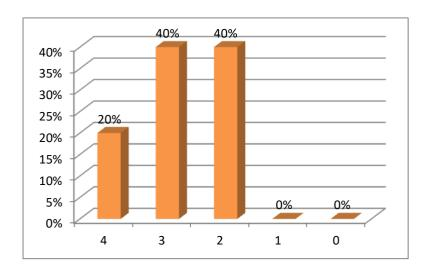
- 5. Fairness of the internal evaluation process by the teachers.
 - 4 Always fair
 - 3 Usually fair
 - 2 Sometimes unfair
 - 1 Usually unfair
 - 0- Unfair



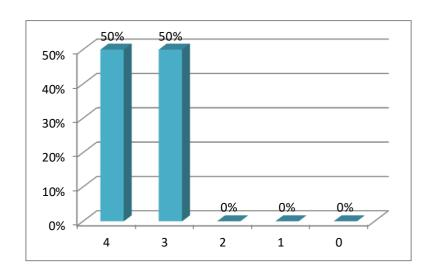
- 6. Was your performance in assignments discussed with you?
 - 4 Every time
 - 3 Usually
 - 2-Occasionally/Sometimes
 - 1 Rarely
 - 0– Never



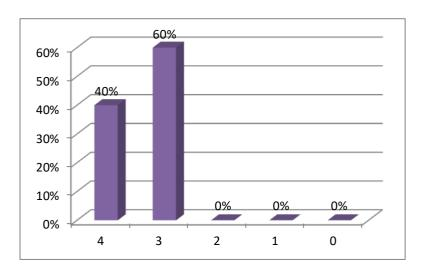
- 7. The institute takes active interest in promoting internship, student exchange, field visit opportunities for students.
 - 4 Regularly
 - 3 Often
 - 2 Sometimes
 - 1 Rarely
 - 0-Never



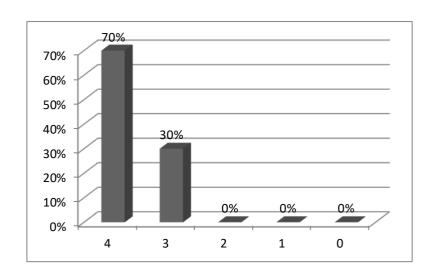
- 8. The teaching and mentoring process in your institution facilitates you in cognitive, social and emotional growth.
 - 4 Significantly
 - 3 Very well
 - 2 Moderately
 - 1 Marginally
 - 0– Not at all



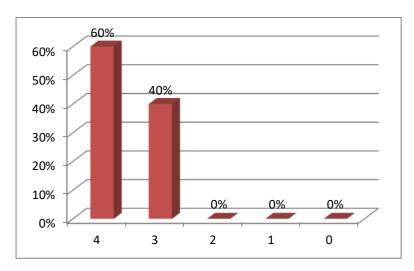
- 9. The institution provides multiple opportunities to learn and grow.
 - 4 Strongly agree
 - 3 Agree
 - 2 Neutral
 - 1 Disagree
 - 0- Strongly disagree



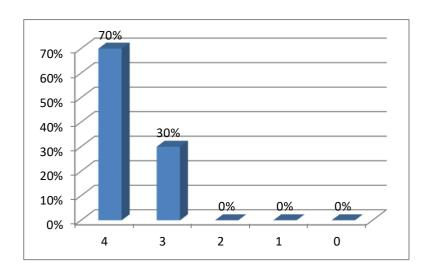
- 10. Teachers inform you about your expected competencies, course outcomes and programme outcomes.
 - 4 Every time
 - 3-Usually
 - 2– Occasionally/Sometimes
 - 1 Rarely
 - 0– Never



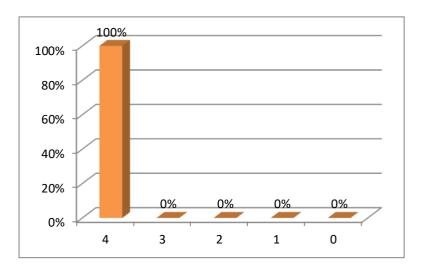
- 11. Your mentor does a necessary follow-up with an assigned task to you.
 - 4 Every time
 - 3 Usually
 - 2-Occasionally/Sometimes
 - 1 Rarely
 - 0 I don't have a mentor



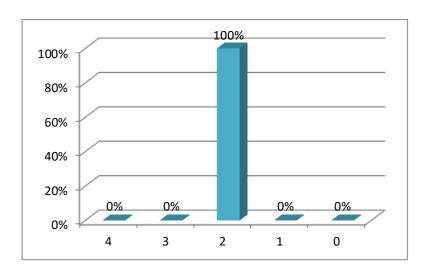
- 12. The teachers illustrate the concepts through examples and applications.
 - 4 Every time
 - 3 Usually
 - 2 Occasionally/Sometimes
 - 1– Rarely
 - 0 Never



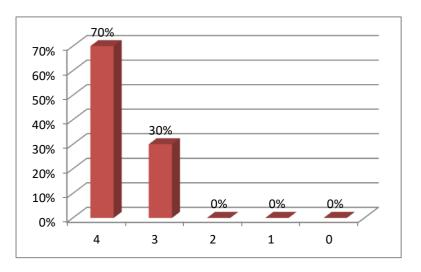
- 13. The teachers identify your strengths and encourage you with providing right level of challenges.
 - 4 Fully
 - 3 Reasonably
 - 2 Partially
 - 1 Slightly
 - 0– Unable to



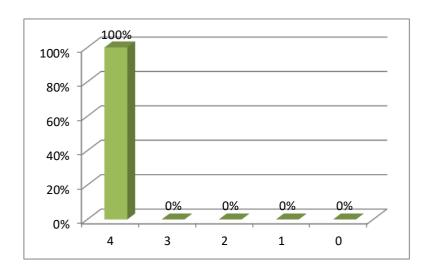
- 14. Teachers are able to identify your weaknesses and help you to overcome them.
 - 4 -Every time
 - 3-Usually
 - 2-Occasionally/Sometimes
 - 1 Rarely
 - 0 Never



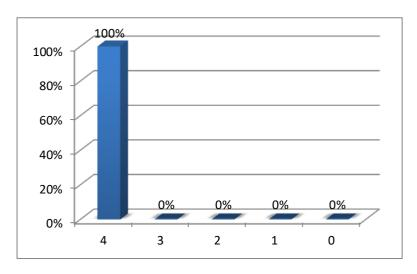
- 15. The institution makes effort to engage students in the monitoring, review and continuous quality improvement of the teaching learning process.
 - 4 Strongly agree
 - 3 Agree
 - 2 Neutral
 - 1 Disagree
 - 0 Strongly disagree



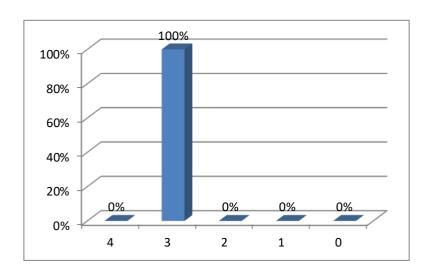
- 16. The institute/ teachers use student centric methods, such as experiential learning, participative learning and problem solving methodologies for enhancing learning experiences.
 - 4 -To a great extent
 - 3 Moderate
 - 2 -Some what
 - 1 Very little
 - 0 Not at all



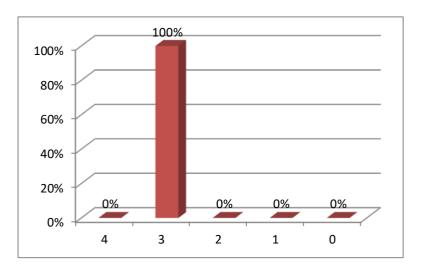
- 17. Teachers encourage you to participate in extracurricular activities.
 - 4 Strongly agree
 - 3 Agree
 - 2 Neutral
 - 1 Disagree
 - 0 Strongly disagree



- 18. Efforts are made by the institute/ teachers to inculcate soft skills, life skills and employability skills to make you ready for the world of work.
 - 4 To a great extent
 - 3 Moderate
 - 2 -Some what
 - 1 Very little
 - 0 Not at all



- 19. What percentage of teachers use ICT tools such as LCD projector, Multimedia, etc. while teaching.
 - 4 Above 90%
 - 3 70 89%
 - 2 50 69%
 - 1 30 49%
 - 0 Below 29%



- 20. The overall quality of teaching-learning process in your institute is very good.
 - 4 Strongly agree
 - 3 Agree
 - 2 Neutral
 - 1 Disagree
 - 0 Strongly disagree

